UNIT	COOLING TOWER	
MODEL #	AT 424-4L36	SCALE NTS

EVAPCO, INC. Evapeo

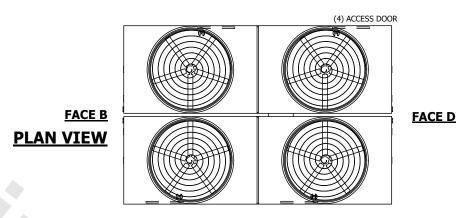
DWG. # T3243648-DRE-ST REV. SERIAL # DATE 5/18/2024

NOTES:

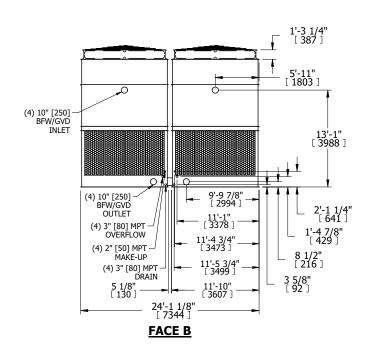
- 1. (M)- FAN MOTOR LOCATION
- 2. HÉAVIEST SECTION IS UPPER SECTION
- 3. MPT DENOTES MALE PIPE THREAD FPT DENOTES FEMALE PIPE THREAD BFW DENOTES BEVELED FOR WELDING GVD DENOTES GROOVED FLG DENOTES FLANGE
- 4. +UNIT WEIGHT DOES NOT INCLUDE ACCESSORIES (SEE ACCESSORY DRAWINGS)
- 5. MAKE-UP WATER PRESSURE 20 psi MIN [137 kPa], 50 psi MAX [344 kPa]
- 6. 3/4" [19MM] DIA. MOUNTING HOLES. REFER TO RECOMENDED STEEL SUPPORT DRAWING.
- 7. DIMENSIONS LISTED AS FOLLOWS: ENGLISH FT-IN

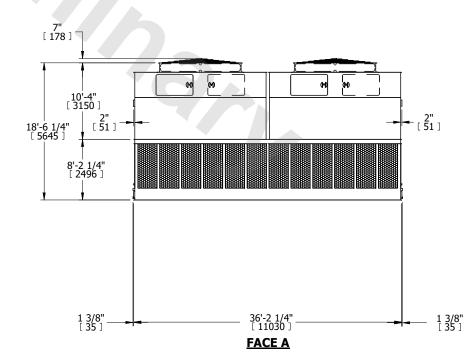
[METRIC] [mm]

FACE C









SHIPPING WEIGHT 50360 lbs+ [22845] kg+ OPERATING WEIGHT 87060 lbs+ [39490] kg+ HEAVIEST SECTION WEIGHT 8520 lbs+ [3865] kg+ NO. OF SHIPPING SECTIONS 6 DRAWN BY: KDS