UNIT **COOLING TOWER** SCALE NTS MODEL # AT 424-4L24

EVAPCO, INC. Evapeo



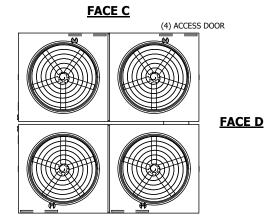
DWG. # REV. T3242448-DRH-ST DATE 5/18/2024 SERIAL #

NOTES:

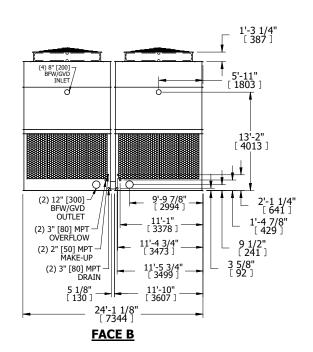
- 1. (M)- FAN MOTOR LOCATION
- 2. HEAVIEST SECTION IS UPPER SECTION
- 3. MPT DENOTES MALE PIPE THREAD FPT DENOTES FEMALE PIPE THREAD BFW DENOTES BEVELED FOR WELDING **GVD DENOTES GROOVED** FLG DENOTES FLANGE
- 4. +UNIT WEIGHT DOES NOT INCLUDE ACCESSORIES (SEE ACCESSORY DRAWINGS)
- 5. MAKE-UP WATER PRESSURE 20 psi MIN [137 kPa], 50 psi MAX [344 kPa]
- 6. 3/4" [19MM] DIA. MOUNTING HOLES. REFER TO RECOMENDED STEEL SUPPORT DRAWING.
- 7. DIMENSIONS LISTED AS FOLLOWS: **ENGLISH FT-IN**

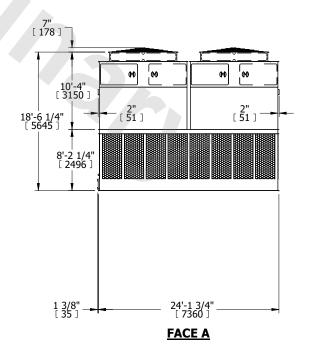
[METRIC] [mm]

FACE B PLAN VIEW



FACE A





DRAWN BY: JLG NO. OF SHIPPING SECTIONS **SHIPPING** OPERATING HEAVIEST SECTION 36100 lbs+ [16375] kg+ 60420 lbs+ [27410] kg+ 6130 lbs+ [2785] kg+ WEIGHT WEIGHT WEIGHT