UNIT **COOLING TOWER** SCALE NTS MODEL # AT 424-4L28

EVAPCO, INC. Evapea



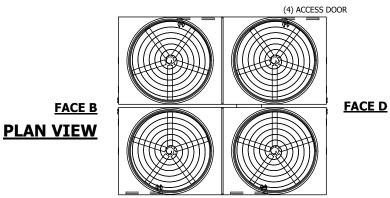
DWG. # REV. T3242848-DRF-ST DATE 5/18/2024 SERIAL #

NOTES:

- 1. (M)- FAN MOTOR LOCATION
- 2. HEAVIEST SECTION IS UPPER SECTION
- 3. MPT DENOTES MALE PIPE THREAD FPT DENOTES FEMALE PIPE THREAD BFW DENOTES BEVELED FOR WELDING **GVD DENOTES GROOVED** FLG DENOTES FLANGE
- 4. +UNIT WEIGHT DOES NOT INCLUDE ACCESSORIES (SEE ACCESSORY DRAWINGS)
- 5. MAKE-UP WATER PRESSURE 20 psi MIN [137 kPa], 50 psi MAX [344 kPa]
- 6. 3/4" [19MM] DIA. MOUNTING HOLES. REFER TO RECOMMENDED STEEL SUPPORT DRAWING.
- 7. DIMENSIONS LISTED AS FOLLOWS: ENGLISH FT-IN

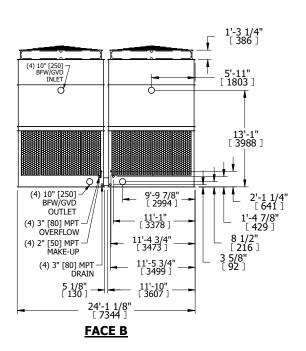
[METRIC] [mm]

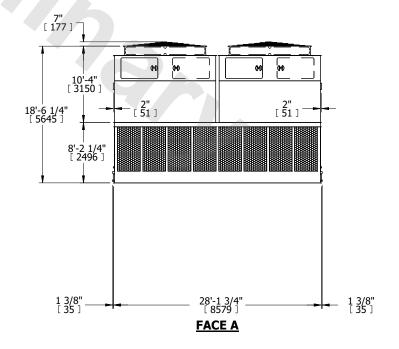
FACE C



FACE A







SHIPPING 40020 lbs+ [18155] kg+ WEIGHT

OPERATING WEIGHT

68920 lbs+ [31265] kg+

HEAVIEST SECTION WEIGHT

6730 lbs+ [3055] kg+

NO. OF SHIPPING SECTIONS

DRAWN BY: JLG