| UNIT    | CLOSED CIRCUIT COOLER |           |
|---------|-----------------------|-----------|
| MODEL # | eco-LSWE 10-3M12      | SCALE NTS |

EVAPCO, INC. Evapeo

DWG. # REV. WLETM1206-DRD-ST DATE 5/17/2024 SERIAL #

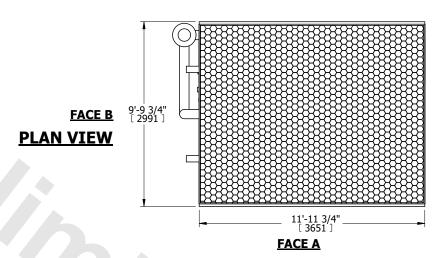
## NOTES:

**SHIPPING** 

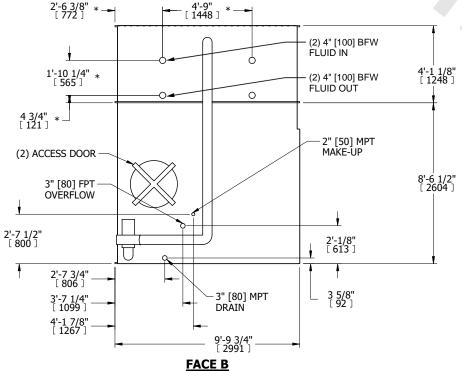
WEIGHT

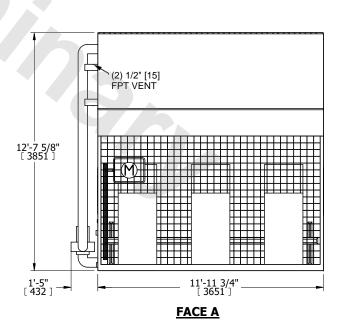
- 1. (M)- FAN MOTOR LOCATION
- 2. HÉAVIEST SECTION IS COIL SECTION
- 3. MPT DENOTES MALE PIPE THREAD FPT DENOTES FEMALE PIPE THREAD BFW DENOTES BEVELED FOR WELDING **GVD DENOTES GROOVED** FLG DENOTES FLANGE
- PE DENOTES PLAIN END 4. +UNIT WEIGHT DOES NOT INCLUDE
- ACCESSORIES (SEE ACCESSORY DRAWINGS)
- 5. 3/4" [19mm] DIA. MOUNTING HOLES. REFER TÓ RECOMMENDED STEEL SUPPORT DRAWING
- 6. DIMENSIONS LISTED AS FOLLOWS: ENGLISH FT IN [METRIC] [mm]
- 7. \* APPROXIMATE DIMENSIONS DO NOT USE FOR PRE-FABRICATION OF CONNECTING PIPING
- 8. MAKE-UP WATER PRESSURE 20 psi [137 kPa] MIN, 50 psi [344 kPa] MAX

## **FACE C**



**FACE D** 





14970 lbs+ [6795] kg+

OPERATING WEIGHT

21440 lbs+ [9730] kg+

HEAVIEST SECTION WEIGHT

10080 lbs+ [4575] kg+

NO. OF SHIPPING SECTIONS

DRAWN BY: