UNIT	COOLING TOWER	
MODEL #	AT 110-2l18	SCALE NTS

EVAPCO, INC. Evapeo

**FACE B** 

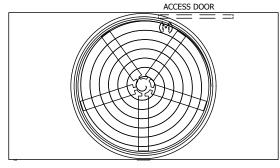
**PLAN VIEW** 

WG. #	T3TM1824-DRD-ST	REV
ERIAL #		DATE 5/16/2024

## NOTES:

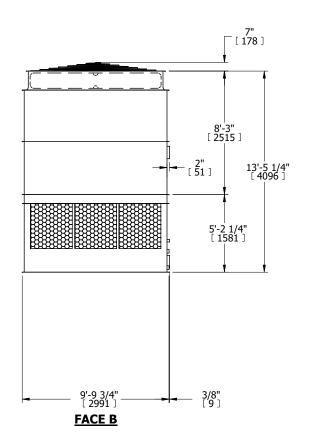
- 1. (M)- FAN MOTOR LOCATION
- 2. HÉAVIEST SECTION IS UPPER SECTION
- 3. MPT DENOTES MALE PIPE THREAD
  FPT DENOTES FEMALE PIPE THREAD
  BFW DENOTES BEVELED FOR WELDING
  GVD DENOTES GROOVED
  FLG DENOTES FLANGE
- 4. +UNIT WEIGHT DOES NOT INCLUDE ACCESSORIES (SEE ACCESSORY DRAWINGS)
- 5. MAKE-UP WATER PRESSURE 20 psi MIN [137 kPa], 50 psi MAX [344 kPa]
- 6. 3/4" [19MM] DIA. MOUNTING HOLES. REFER TO RECOMMENDED STEEL SUPPORT DRAWING
- 7. DIMENSIONS LISTED AS FOLLOWS: ENGLISH FT-IN [METRIC] [mm]

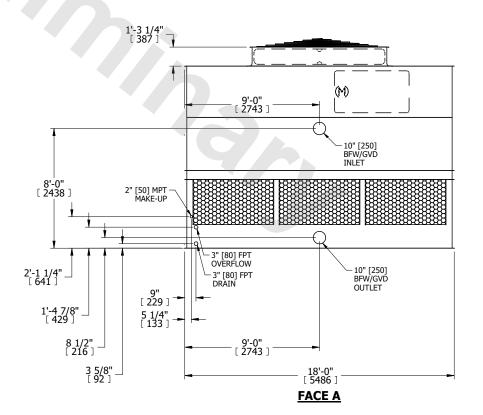




**FACE D** 

**FACE A** 





SHIPPING WEIGHT 9190 lbs+ [4170] kg+ OPERATING WEIGHT

16790 lbs+ [7620] kg+

HEAVIEST SECTION WEIGHT

5640 lbs+ [2560] kg+

NO. OF SHIPPING SECTIONS

DRAWN BY: KDS