
UNIT	COOLING TO	OOLING TOWER	
MODEL #	AT 110-2J18	SCALE NTS	

EVAPCO, INC. Evapeo

DWG. # T3TM1824-DRD-ST REV. SERIAL # DATE 5/18/2024

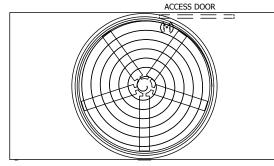
NOTES:

- 1. (M)- FAN MOTOR LOCATION
- 2. HÉAVIEST SECTION IS UPPER SECTION
- 3. MPT DENOTES MALE PIPE THREAD
 FPT DENOTES FEMALE PIPE THREAD
 BFW DENOTES BEVELED FOR WELDING
 GVD DENOTES GROOVED
 FLG DENOTES FLANGE
- 4. +UNIT WEIGHT DOES NOT INCLUDE ACCESSORIES (SEE ACCESSORY DRAWINGS)
- 5. MAKE-UP WATER PRESSURE 20 psi MIN [137 kPa], 50 psi MAX [344 kPa]
- 6. 3/4" [19MM] DIA. MOUNTING HOLES. REFER TO RECOMMENDED STEEL SUPPORT DRAWING
- 7. DIMENSIONS LISTED AS FOLLOWS: ENGLISH FT-IN [METRIC] [mm]



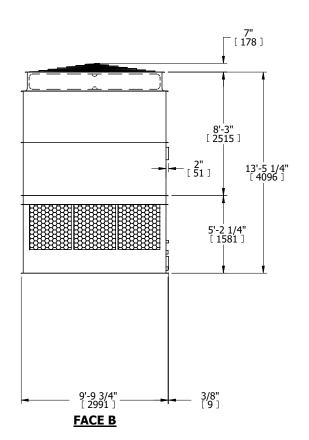
FACE B

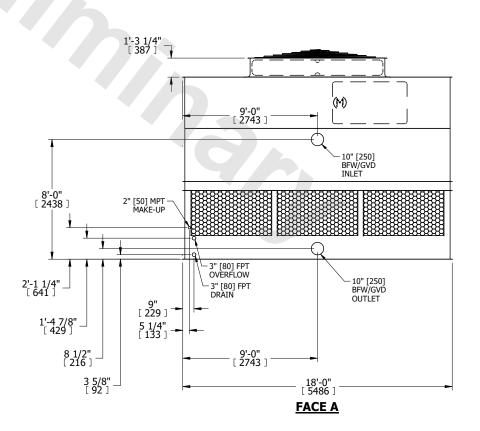
PLAN VIEW



FACE D

FACE A





SHIPPING WEIGHT 9260 lbs+ [4205] kg+ OPERATING WEIGHT 16860 lbs+ [7650] kg+ HEAVIEST SECTION WEIGHT 5710 lbs+ [2595] kg+ NO. OF SHIPPING SECTIONS 2 DRAWN BY: KDS